#### Performance Evaluation of Computer Systems

Jean-Marc Vincent and Arnaud Legrand <sup>1</sup>

<sup>1</sup> MESCAL Project Laboratory of Informatics of Grenoble (LIG) Universities of Grenoble {Jaen-Marc.Vincent,Arnaud.Legrand)@imag.fr http://mescal.imag.fr/members.php http:/mescal.imag.fr/members/arnaud.legrand/teaching/2013/RICM4\_EP.php













Scientific context

- 2 Methodology
- Performance indexes
- Results synthesis





Scientific context

- 2 Methodology
- 3 Performance indexes
- Results synthesis



# **Research activities in performance evaluation**

### **Teams in Grenoble**

- Mescal project : Large systems (clusters and grids)
- Moais project : Interactive parallel systems
- Drakkar team : Networking
- Erods (Sardes) : Middleware
- Verimag : Embedded systems
- etc

### Industrial collaborations

- France-Télécom R & D : load injectors, performances of middlewares
- HP-Labs : cluster computing, benchmarking
- Bull : benchmarking, performances analysis
- ST-Microelectronics



イロト イヨト イヨト イヨト

# **Research activities in performance evaluation**

### **Teams in Grenoble**

- Mescal project : Large systems (clusters and grids)
- Moais project : Interactive parallel systems
- Drakkar team : Networking
- Erods (Sardes) : Middleware
- Verimag : Embedded systems
- etc

### Industrial collaborations

- France-Télécom R & D : load injectors, performances of middlewares
- HP-Labs : cluster computing, benchmarking
- Bull : benchmarking, performances analysis
- ST-Microelectronics

イロト イポト イヨト イヨト

# **Application context (1)**

### **Complexity of computer systems**

- hierarchy : level decomposition : OS / Middleware / Application
- distribution : asynchronous resources : memory, CPU, network
- dynamicity : architecture and environment (reliability, mobility,...)
- scalability : number of components (autonomous management)

### **Typical problems**

- Minimize losses in routing policies
- Minimize active waiting in threads scheduling
- Maximize cache hits
- Optimise block sizes in parallel applications
- Maximize troughput of communication systems
- Fix time-outs, reemission periods, ...
- Fix the granularity : pages, blocks, tables, message sizes...

Dar

・ロン ・日ン ・ヨン・

# **Application context (1)**

## **Complexity of computer systems**

- hierarchy : level decomposition : OS / Middleware / Application
- distribution : asynchronous resources : memory, CPU, network
- dynamicity : architecture and environment (reliability, mobility,...)
- scalability : number of components (autonomous management)

# **Typical problems**

• ...

- Minimize losses in routing policies
- Minimize active waiting in threads scheduling
- Maximize cache hits
- Optimise block sizes in parallel applications
- Maximize troughput of communication systems
- Fix time-outs, reemission periods, ...
- Fix the granularity : pages, blocks, tables, message sizes...

ヘロン 人間 とくほ とくほう

# **Application context (2)**

### **Typical "hot" applications**

- Peer to peer systems : dimensionning, control
- Mobile networks : ad-hoc networking, reactivity, coherence
- Grids : resources utilization, scheduling
- etc

#### Other application domains

- production systems : production lines, logistic,...
- embedded systems
- modelling of complex systems : biology, sociology,...
- etc



# **Application context (2)**

### **Typical "hot" applications**

- Peer to peer systems : dimensionning, control
- Mobile networks : ad-hoc networking, reactivity, coherence
- Grids : resources utilization, scheduling
- etc

#### Other application domains

- production systems : production lines, logistic,...
- embedded systems
- modelling of complex systems : biology, sociology,...
- etc







# 2 Methodology

- 3 Performance indexes
- Results synthesis



### Qualitative specifications : Is the result correct ?

- property verification : formal/automatic proofs
- testing : critical dataset

### Quantitative specifications: Is the result obtained in an reasonable time ?

- performance model
- performance measurements

### Problem identification: localization of the problem

- debugging, log analysis
- performance statistical analysis

- source code / libraries / OS / architecture
- parameters of the system : dimensioning
- control algorithms : tuning

### Qualitative specifications : Is the result correct ?

- property verification : formal/automatic proofs
- testing : critical dataset

### Quantitative specifications: Is the result obtained in an reasonable time ?

- performance model
- performance measurements

#### Problem identification: localization of the problem

- debugging, log analysis
- performance statistical analysis

- source code / libraries / OS / architecture
- parameters of the system : dimensioning
- control algorithms : tuning

### Qualitative specifications : Is the result correct ?

- property verification : formal/automatic proofs
- testing : critical dataset

### Quantitative specifications: Is the result obtained in an reasonable time ?

- performance model
- performance measurements

#### Problem identification: localization of the problem

- debugging, log analysis
- performance statistical analysis

- source code / libraries / OS / architecture
- parameters of the system : dimensioning
- control algorithms : tuning

### Qualitative specifications : Is the result correct ?

- property verification : formal/automatic proofs
- testing : critical dataset

### Quantitative specifications: Is the result obtained in an reasonable time ?

- performance model
- performance measurements

#### Problem identification: localization of the problem

- debugging, log analysis
- performance statistical analysis

- source code / libraries / OS / architecture
- parameters of the system : dimensioning
- control algorithms : tuning

# **Dual analysis**

### Understand the behavior of a distributed application

- identification of distributed patterns, states of the system
- 2 pattern verification
- time evaluation
- global analysis of the execution and performance synthesis
- system monitoring
- global cost evaluation for the application user

#### Understand resources utilization

- hierarchical model of resources
- evaluation of utilization at : application level; executive runtime; operating system; hardware architecture
- Iglobal cost evaluation for the resources manager

イロト イポト イヨト イヨト

IIG

# **Dual analysis**

### Understand the behavior of a distributed application


- identification of distributed patterns, states of the system
- 2 pattern verification
- time evaluation
- global analysis of the execution and performance synthesis
- system monitoring
- global cost evaluation for the application user

#### **Understand resources utilization**

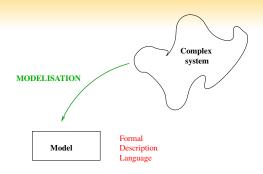
- hierarchical model of resources
- evaluation of utilization at : application level; executive runtime; operating system; hardware architecture
- global cost evaluation for the resources manager

イロト イポト イヨト イヨト

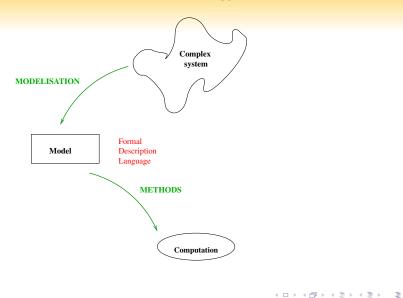




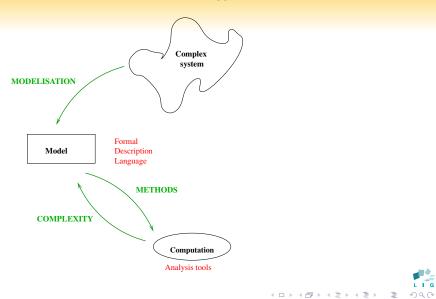






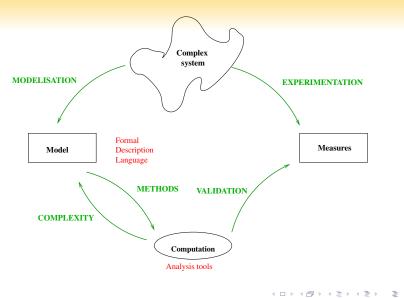




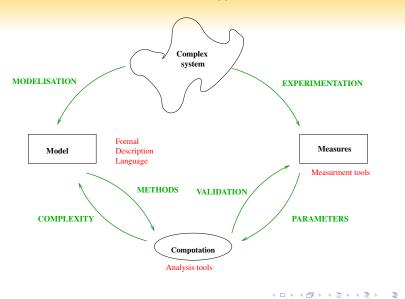


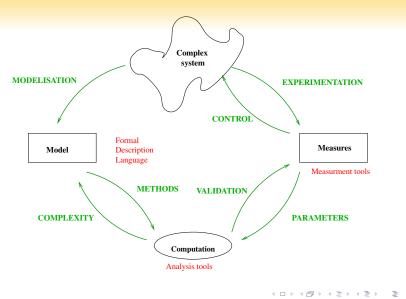
LIG

500



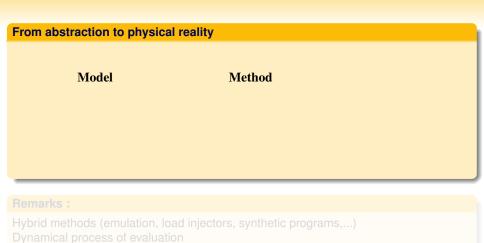
500





500

## **Evaluation methods**

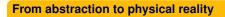


Experimentation  $\Rightarrow$  Planning experiments methodology

Performance Evaluation of Computer Systems 11 / 40

・ ロ ト ・ 雪 ト ・ 目 ト ・ 日 ト

## **Evaluation methods**





# Method

Mathematical —

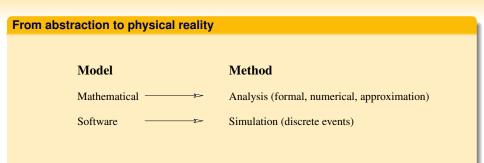
Analysis (formal, numerical, approximation)

#### **Remarks :**

Hybrid methods (emulation, load injectors, synthetic programs,...) Dynamical process of evaluation **Experimentation** ⇒ **Planning experiments methodology** 

・ ロ ト ス 四 ト ス ヨ ト ス ヨ ト

## **Evaluation methods**



#### **Remarks** :

Hybrid methods (emulation, load injectors, synthetic programs,...) Dynamical process of evaluation **Experimentation**  $\Rightarrow$  **Planning experiments methodology** 

・ロット 小型 マイロマ

## **Evaluation methods**

From abstraction to physical reality	
Model	Method
Mathematical>	Analysis (formal, numerical, approximation)
Software →>>	Simulation (discrete events)
Prototype>	Observation (measures)

#### **Remarks :**

Hybrid methods (emulation, load injectors, synthetic programs,...) Dynamical process of evaluation **Experimentation**  $\Rightarrow$  **Planning experiments methodology** 

nan

<ロ> <同> <同> < 同> < 同>

# **Evaluation methods**

## From abstraction to physical reality

Model		Method	
Mathematical —	>	Analysis (formal, numerical, approximation)	gene
Software ——	→>	Simulation (discrete events)	raliza
Prototype ——	>	Observation (measures)	ation
	Mathematical ——— Software ———	Mathematical $\longrightarrow$	Mathematical $\longrightarrow$ Analysis (formal, numerical, approximation) Software $\longrightarrow$ Simulation (discrete events)

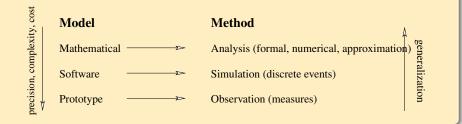
#### **Remarks :**

Hybrid methods (emulation, load injectors, synthetic programs,...) Dynamical process of evaluation **Experimentation**  $\Rightarrow$  **Planning experiments methodology** 

・ロト ・四ト ・ヨト ・ヨト

# **Evaluation methods**

## From abstraction to physical reality



#### **Remarks :**

Hybrid methods (emulation, load injectors, synthetic programs,...) Dynamical process of evaluation **Experimentation**  $\Rightarrow$  **Planning experiments methodology** 

イロト イポト イヨト イヨト

# Steps for a Performance Evaluation Study (Jain)

- State the goals of the study : level of decision, investment, optimization, technical,...
- 2 Define system boundaries.
- List system services and possible outcomes.
- Select performance metrics.
- List system and workload parameters
- Select factors and their values.
- Select evaluation techniques.
- Select the workload.
- Oesign the experiments.
- Analyze and interpret the data.
- Present the results. Start over, if necessary.



## Aim of the course

### Objective

- Be able to analyze and predict performances of computer systems
- Be able to build a software environment that produces the performances indexes.

#### Methods

- Specification and identification of problems : modeling
- Analysis of quantitative models : formal, numerical, simulation
- Experimentation and statistical data analysis.



## Aim of the course

### Objective

- Be able to analyze and predict performances of computer systems
- Be able to build a software environment that produces the performances indexes.

### **Methods**

- Specification and identification of problems : modeling
- Analysis of quantitative models : formal, numerical, simulation
- Experimentation and statistical data analysis.



# Organization of the course

### Performance evaluation of systems 10 cours + 10 TD/TP

http://mescal.imag.fr/membres/arnaud.legrand/teaching/2013/RICM4\_EP.php

#### **Evaluation**

Experimental project



# Organisation

#### Team



Arnaud Legrand Simulation for large scale systems analysis and control



Jean-Marc Vincent Markovian modeling of systems, simulation and dimensioning



## **References : text books**

• The Art of Computer Systems Performance Analysis : Techniques for Experimental Design, Measurement, Simulation and Modeling. Raj Jain Wiley 1991 (nouvelles versions)

Covers the content of the course, a complete book

- Performance Evaluation Jean-Yves Le Boudec EPFL electronic book http://icalwww.epfl.ch/perfeval/lectureNotes.htm Covers the statistical part of the course
- Measuring Computer Performance: A Practitioner's Guide David J. Lilja Cambridge
  University press 2000

Covers the practical part of measurement and benchmarking

Discrete-Event System Simulation Jerry Banks, John Carson, Barry L. Nelson, David Nicol, Prentice Hall, 2004

Covers the part on simulation



## **References : journals and conferences**

- General: JACM, ACM Comp. Surv., JOR, IEEE TSE,...
- Specialized: Performance Evaluation, Operation research, MOR, ACM TOMACS, Queueing Systems, DEDS, ...
- Application: IEEE TPDS, TC, TN, TAC, Networks,...
- Theoretical: Annals of Probability, of Appl. Prob, JAP, Adv. Appl. Prob,...
- Conferences on performances: Performance, ACM-SIGMETRICS, TOOLS, MASCOT, INFORMS, ...
- Conferences on an application domain: ITC, Europar, IPDPS, Renpar, ...
- National seminars: Atelier d'évaluation de performances,...







2 Methodology

# Performance indexes

Results synthesis



# Networking

### **Flow performance**

- latency, waiting time, response time
- Ioss probability
- jitter

#### **Operator performance**

- bandwidth utilisation
- achievable throughput
- Ioss rate

#### **Quality of service**

contract between user and provider service guarantees tradeoff between utilization and QoS

・ ロ ト ・ 雪 ト ・ 目 ト ・ 日 ト

I I G

Sac

# Networking

### **Flow performance**

- latency, waiting time, response time
- Ioss probability
- jitter

### **Operator performance**

- bandwidth utilisation
- achievable throughput
- Ioss rate

#### **Quality of service**

contract between user and provider service guarantees tradeoff between utilization and QoS

・ロト ・回 ト ・ヨト ・ヨト

I I G

Sac

# Networking

### **Flow performance**

- latency, waiting time, response time
- Ioss probability
- jitter

#### **Operator performance**

- bandwidth utilisation
- achievable throughput
- Ioss rate

### **Quality of service**

contract between user and provider service guarantees tradeoff between utilization and QoS

<ロ> <同> <同> < 同> < 同>

IIG

Sac

=

## **Parallel processing**

### **Program execution**

- makespan, critical path
- speedup, efficiency
- active waiting, communication overlapping
- throughput

### System utilization

- cpu utilization, idle time
- memory occupancy
- communication throughput

## Parallel programming and scheduling

granularity of the application tradeoff between utilization and makespan

・ロト ・ 日 ・ ・ 日 ・ ・ 日 ・

1 I G

nan

## **Parallel processing**

### **Program execution**

- makespan, critical path
- speedup, efficiency
- active waiting, communication overlapping
- throughput

## System utilization

- cpu utilization, idle time
- memory occupancy
- communication throughput

#### Parallel programming and scheduling

granularity of the application tradeoff between utilization and makespan

・ロト ・ 戸 ト ・ ヨ ト ・ ヨ ト

1 I G

Sac

## **Parallel processing**

### **Program execution**

- makespan, critical path
- speedup, efficiency
- active waiting, communication overlapping
- throughput

## System utilization

- cpu utilization, idle time
- memory occupancy
- communication throughput

### Parallel programming and scheduling

granularity of the application tradeoff between utilization and makespan

イロト イポト イヨト イヨト

L 1

Sac

# **Distributed applications**

## **Application**

- response time
- reactivity
- throughput (number of processed requests/unit time)
- streaming rate

### System utilization

- service availability
- resource utilization
- communication throughput

#### System security

- reliability (error-free period)
- availability

Performance Evaluation of Computer Systems 21 / 40

 $\equiv$ 

Sac

・ ロ ト ス 厚 ト ス ヨ ト ス ヨ ト

# **Distributed applications**

## **Application**

- response time
- reactivity
- throughput (number of processed requests/unit time)
- streaming rate

## System utilization

- service availability
- resource utilization
- communication throughput

#### System security

- reliability (error-free period)
- availability

Sac

・ロト ・ 同 ト ・ ヨ ト ・ ヨ ト … ヨ

# **Distributed applications**

## **Application**

- response time
- reactivity
- throughput (number of processed requests/unit time)
- streaming rate

## System utilization

- service availability
- resource utilization
- communication throughput

### System security

- reliability (error-free period)
- availability

ъ

nan

イロト イポト イヨト イヨト



### User point of view

optimize its own performance

- get the maximum amount of resources for its own purpose
- guarantee the higher quality of service

#### Resource point of view

Contract between users and resources:

- guarantee of "equity
- optimize the use of resources
- minimize costs by identifying performance bottlenecks

# Tradeoff Performance - Cost





### User point of view

optimize its own performance

- get the maximum amount of resources for its own purpose
- guarantee the higher quality of service

### **Resource point of view**

Contract between users and resources:

- guarantee of "equity"
- optimize the use of resources
- minimize costs by identifying performance bottlenecks

# Tradeoff Performance - Cost





### User point of view

optimize its own performance

- get the maximum amount of resources for its own purpose
- guarantee the higher quality of service

#### **Resource point of view**

Contract between users and resources:

- guarantee of "equity"
- optimize the use of resources
- minimize costs by identifying performance bottlenecks

# **Tradeoff Performance - Cost**



# Why experiments ?

### **Design of architectures, softwares**

- System debugging (!!)
- Validation of a proposition
- Qualification of a system
- Dimensioning and tuning
- Comparison of systems

Many purposes  $\Rightarrow$  different methodologies



# **Modeling fundamentals**

## **Scientific Method**

**Falsifiability** is the logical possibility that an assertion can be shown false by an observation or a physical experiment. [Popper 1930]

## Modeling comes before experimenting

## Modeling principles [J-Y LB]

- (Occam:) if two models explain some observations equally well, the simplest one is preferable
- (Dijkstra:) It is when you cannot remove a single piece that your design is complete.
- (Common Sense:) Use the adequate level of sophistication.



# **Modeling fundamentals**

### **Scientific Method**

**Falsifiability** is the logical possibility that an assertion can be shown false by an observation or a physical experiment. [Popper 1930]

# Modeling comes before experimenting

## Modeling principles [J-Y LB]

- (Occam:) if two models explain some observations equally well, the simplest one is preferable
- (Dijkstra:) It is when you cannot remove a single piece that your design is complete.
- (Common Sense:) Use the adequate level of sophistication.



# **Modeling fundamentals**

### **Scientific Method**

**Falsifiability** is the logical possibility that an assertion can be shown false by an observation or a physical experiment. [Popper 1930]

## Modeling comes before experimenting

## Modeling principles [J-Y LB]

- (Occam:) if two models explain some observations equally well, the simplest one is preferable
- (Dijkstra:) It is when you cannot remove a single piece that your design is complete.
- (Common Sense:) Use the adequate level of sophistication.

# **Design of models (introduction)**

## Formulation of the question

Give explicitly the question (specify the context of experimentation)

- Identify parameters (controlled and uncontrolled)
- Identify factors (set levels)
- Specify the response of the experiment

Minimize the number of experiments for a maximum of accuracy





- Scientific context
- 2 Methodology
- **3** Performance indexes





# How to report results from model analysis

## Problem : provide "nice" pictures to help the understanding

- Increases deeply the quality of a paper
- Show the scientific quality of your research
- Observation leads to open problems
- Pictures generates discussions

### **Mistakes**

- semantic of graphical objects
- conventions for graphics reading
- first step in scientific validation



**Results synthesis** 

# **Guidelines for good graphics (Jain)**

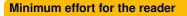
## **Guidelines for Preparing Good Graphic Charts**

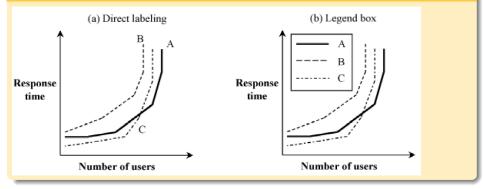
## Specify the amount of information given by the chart

- Require Minimum Effort from the Reader
- 2 Maximize Information
- Minimize Ink
- Use Commonly Accepted Practices
- Make several trials before arriving at the final chart. Different combinations should be tried and the best one selected.



# **Guidelines for good graphics (Jain)**

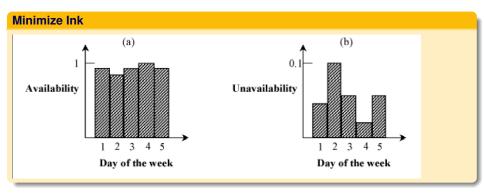







Results synthesis

# **Guidelines for good graphics (Jain)**



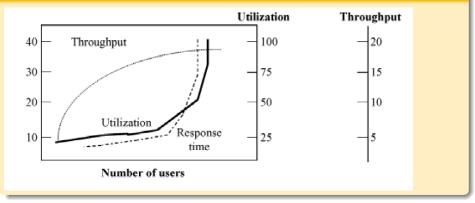


Э

nan

・ロト ・回 ト ・ヨト ・ヨト

## Multiple scaling, Too much information



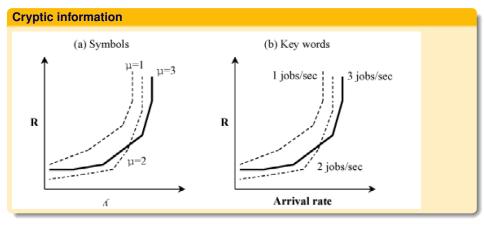


<ロト < 回 > < 回 > < 回 > < 回 >

G

5990

Э

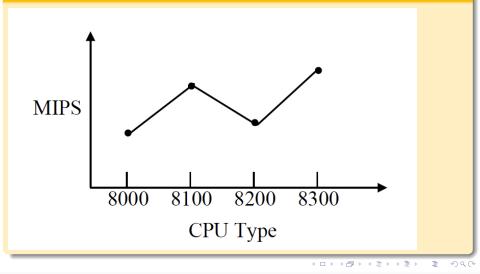


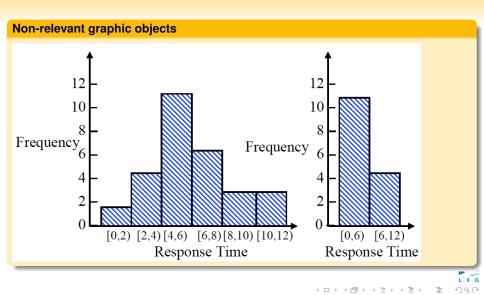


Results synthesis

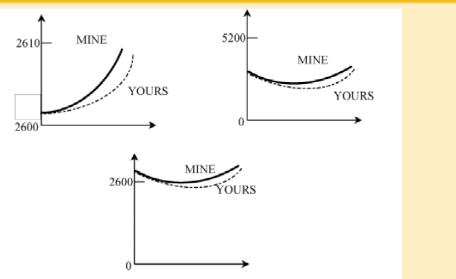
# **Common mistakes**

## Non-relevant graphic objects



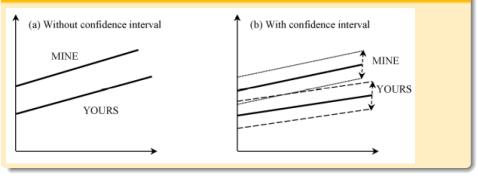


Howto cheat ?



35 / 40

## Howto cheat ?





Results synthesis

# **Common mistakes**

**Howto cheat ?** 12 12 10 11 8 Resp. Resp. 10 6 Time Time 4 9 2 0 ABCDEF CDEF AΒ System System LIG < = > < = > < = > < = > 5990

# **Checklist for good graphics (Jain)**

- Are both coordinate axes shown and labeled?
- Are the axes labels self-explanatory and concise?
- Are the scales and divisions shown on both axes?
- Are the minimum and maximum of the ranges shown on the axes appropriate to present the maximum information.
- Is the number of curves reasonably small? A line chart should have no more than six curves.
- O all graphs use the same scale? Multiple scales on the same chart are confusing. If two charts are being compared, use the same scale if possible.
- Is there no curve that can be removed without reducing the information?
- In the curves on a line chart individually labeled?
- Are the cells in a bar chart individually labeled?
- Are all symbols on a graph accompanied by appropriate textual explanations?
- If the curves cross, are the line patterns different to avoid confusion?



# **Checklist for good graphics (Jain)**

- Are the units of measurement indicated?
- Is the horizontal scale increasing from left to right?
- Is the vertical scale increasing from bottom to top?
- In the grid lines aiding in reading the curve?
- Does this whole chart add to the information available to the reader?
- Are the scales contiguous? Breaks in the scale should be avoided or clearly shown.
- Is the order of bars in a bar chart systematic? Alphabetic, temporal, best-to-worst ordering is to be preferred over random placement.
- If the vertical axis represents a random quantity, are confidence intervals shown?
- For bar charts with unequal class interval, is the area and width representative of the frequency and interval?
- O the variables plotted on this chart give more information than other alternatives?



# **Checklist for good graphics (Jain)**

- Are there no curves, symbols, or texts on the graph that can be removed without affecting the information?
- Is there a title for the whole chart?
- Is the chart title self-explanatory and concise?
- Does that chart clearly bring out the intended message?
- Is the figure referenced and discussed in the text of the report?

